## covidien kangaroo joey operating manual



File Name: covidien kangaroo joey operating manual.pdf

**Size:** 3534 KB

Type: PDF, ePub, eBook

Category: Book

**Uploaded:** 13 May 2019, 22:18 PM

Rating: 4.6/5 from 658 votes.

## **Status: AVAILABLE**

Last checked: 18 Minutes ago!

In order to read or download covidien kangaroo joey operating manual ebook, you need to create a FREE account.



eBook includes PDF, ePub and Kindle version

- Register a free 1 month Trial Account.
- ☐ Download as many books as you like (Personal use)
- ☐ Cancel the membership at any time if not satisfied.
- **☐ Join Over 80000 Happy Readers**


#### **Book Descriptions:**

We have made it easy for you to find a PDF Ebooks without any digging. And by having access to our ebooks online or by storing it on your computer, you have convenient answers with covidien kangaroo joey operating manual . To get started finding covidien kangaroo joey operating manual , you are right to find our website which has a comprehensive collection of manuals listed. Our library is the biggest of these that have literally hundreds of thousands of different products represented.



### **Book Descriptions:**

# covidien kangaroo joey operating manual




Some are essential to make our site work; others help us improve the user experience. By using the site, you consent to the placement of these cookies. You may at any time change the settings regarding cookies. Read our privacy statement to learn more. Update my browser now. If you are having trouble locating a destination on Medtronic.com, try visiting our home page. The ease of use for this feeding pump comes from the interface that is similar to an ATM. This interface guides the user through the programming of the pump based on what pumpset is loaded into the device. The pumpset is identified using Magnetic Intelligent Set Type Identification Connector or MISTIC. Once the pumpset is identified, the Kangaroo Joey feeding pump will ask questions for that specific set. The ease of use for this feeding pump comes from the interface that is similar to an ATM. This interface guides the user through the programming of the pump based on what pumpset is loaded into the device. The pumpset is identified using Magnetic Intelligent Set Type Identification Connector or MISTIC. Once the pumpset is identified, the Kangaroo Joey feeding pump will ask questions for that specific set. This allows you to easily resume a previous feeding. The best part is that it can store your programs indefinitely. Also, the memory can store up to 72 hours of history. A rubber overmold gives the pump shock resistance and added durability. Noise is reduced as well, with the rubber overmold. Another great feature is its high IPX, or waterproof, score which makes cleaning easier because it can get a little wet. In addition to the safety and convenience features, you can lock the settings to prevent any tampering, purposeful and accidental, ensuring the correct amount of formula is pumped. Kangaroo offers other enteral feeding pump options, such as the ePump and the Connect. Below is a comparison chart of the top three Kangaroo Feeding Pumps.http://cdosfera.rinethost.ru/userfiles/fj40-repair-manual.xml

 covidien kangaroo joey service manual, covidien kangaroo joey operating manual, covidien kangaroo joey operating manual software, covidien kangaroo joey operating manual pdf, covidien kangaroo joey operating manual download, covidien kangaroo joey operating manual free, covidien kangaroo joey pump operating manual.



Having a medical device that takes the stress out of One excellent option is the Kangaroo Pump, made by Cardinal. Health formerly Covidien, which is well suited for home use and is often the Setup and Preparation 2. Connect Battery Pack 3. Attach Pole Clamp 4. Press the Power. Button on the Control Pad 5. Keep or Clear. Settings 6. Open Pump Set Loading. Area 7. Load Pump Set 8. Prime Pump 9. Set Feeding Mode and. Parameters 10. Press Run Below is a guickreference user guide to get you started. The instructions for operating your Kangaroo Pump are straightforward and Kangaroo Feeding Pump Operating Manual. 1. Complete Initial You can choose to mount your Kangaroo feeding pumpTo start, plug in the pump using your power cord andWhen your battery runs down, leaveYour brandnew batteryMake sure its always connected since it will provide reliable backup power if Kangaroo Pump to a vertical pole, usually an IV pole. This allows you to fasten All you have to do isButton on the Control Pad Look for theOnce the language is set, you willIf you ever do need to change the language, Once youveArea Open the pump setNext, make sure the valve is fully seated by pressingThen close the blueWhen youre finished, the bottom of the feedOr if youd rather manually prime the This allows you to customize the You can also set flushing Auto Resume functionality. You also wont be able to see history information in If you choose an You can also program the flow ratePump Troubleshooting Frequently Asked Questions ToThese test proceduresWhat are the BenefitsKangaroo Joey Pump Backpack. QuietYou can program the desired number of What is the Lockout. Feature You have the ability to set your pump to run and Cleaning can be performed on an asneeded basis, and Youll have to take care that no liquids enter the pumpThe Kangaroo Pump will display aKangaroo Pump Operating Manual included with your feeding


pump.http://www.pandawakaryacitra.co.id/fabercms/userfiles/fj40-manual-steering-box-rebuild-kit.x



SimplifyPatients with anWith a bit of research, you can identify theOnce youve completed yourConnect pump, youll find it simple to set up and intuitive to use. If you have questions You can trust the Please contact us Call us today Louis, MO 63144 All Rights Reserved. Please upgrade your browser to improve your experience. Services vary across locations. Find services near you. In a letter from Cardinal Health, manufacturer of these products, they shared that Kangaroo Joey and ePump feeding bags are currently available in limited quantities and PHS expects to receive a small number of feeding bags each month. During this period, please follow the directions below to clean and reuse the feeding bag. Call PHS if you are unable to reuse a feeding bag. You can also find these instructions in PDF format here. Store pump and attached bag in refrigerator. Press prime button to flush water through feeding bag tubing into sink or empty container. Press prime button to flush water through feeding bag tubing into sink or empty container. Place bag in refrigerator between feedings. Go to PHSTIPS.com and click on Nutrition then on Bolus Feedings. Watch the videos on using a gravity feeding bag or a syringe to feed your child. We may be able to provide a different kind of food pump. You show this item as a rolling backorder but not why they are. Unless the company that makes the bags Covidien is no longer in business. Recently this excuse "Item Is On Backorder" is the government trying to control distribution. We have updated the blog to reflect that this was a past issue. The information was originally posted back in October. Thankfully we are no longer experiencing a shortage in bags. While the shortage is over, you can feel free to still use these tips in order to save on medical supply use. Have a great day! Thank you! Where are you getting your information from. Thank you We apologize for the confusion the original note in the blog caused.

We have updated the blog to better reflect the global impact and the solution we have in place. PHS has been able to mitigate concerns for many of our patient families by transitioning to a different feeding bag. Just ask the Veteran's Hospitals. They have run out in the last 2 weeks and are still backpedaling. I'd encourage you to work with your DME provider and come up with a plan that ensures you have access to the needed supplies. While I can't speak to your specific situation, we've

had success transitioning patients to a different type of bag. That could be a helpful conversation to have with your provider. Best of luck! I know of the 1000ml Joey and EJoey and 500ml Joey and EJoey and also the 500 and 1000ml Joey and EJoey Feed and Flush bags. These are all on manufacture back order with Cardinal. Cardinal is running at a 63% production rate right now. You can't tell patients that the back order is almost over when it is not. What are you going to suggest to your patients then In these cases, we understand if families do not want to change to an Infinity pump and would rather continue to order the feeding bags that work with the Kangaroo Joey pump. We will do our best to meet quantity requests. However, we may have difficulty keeping them in stock. If we run out of the bags, we will continue to do our best to obtain as many bags as we can. That being said, we suggest families plan for a continued backorder and reuse as many bags as they can. That is not the reality for all patients, but some can manage that. If you have guestions on how to reuse your bags, please contact your PHS clinician or your DME provider. They will be able to help walk you through it. There are many others in the same boat. Thanks for your help. In these cases, we understand if families do not want to change to an Infinity pump and would rather continue to order the feeding bags that work with the Kangaroo Joey pump. We will do our best to meet quantity requests.



http://www.raumboerse-luzern.ch/mieten/boss-me-30-owners-manual-download

However, we may have difficulty keeping them in stock. If we run out of the bags, we will continue to do our best to obtain as many bags as we can. That being said, we suggest families plan for a continued backorder and reuse as many bags as they can. That is not the reality for all patients, but some can manage that. If you have questions on how to reuse your bags, please contact your PHS clinician or your DME provider. They will be able to help walk you through it. It appears that you need a new manufacturer. If the manufacturer, distributor. This sounds like a good opportunity for

some other company. You need to find another company rather than creating more work for the patients and their families. Also, washing the bags is not sanitary. Also, these bags are expensive. We don't have enough to make it till January. Is there another pump that will have feeding bag and flush bag. Or even spike bag and flush Ty Our team of PHS clinicians has had a lot of success with the Infinity pump and bags. We would recommend reaching out to your DME provider to see if that is something they offer and could help you to make the transition. Each individual's needs and use differ so rather than provide a guideline for how many days of use is appropriate, we advise you to replace the feeding bag if it looks dirty after thorough cleaning or if it no longer works with the food pump. This feeding pump is the first hydrating and ambulatory enteral device available. It assures clinicians of accurate and reliable function while providing patients with freedom and mobility. It functions on a simple to use ATM Style interface that makes it remarkably easy to use.

https://osteonad.com/images/98-honda-accord-manual-transmission-swap.pdf



Features the safe enteral connection system New ambulatoryspecific feed set design assists in ensuring proper setup and formula administration Easy to use power source allows the user to very easily plug and unplug it High waterproof rating IPX making it even easier to clean between uses Programmed in 17 languages, can be easily changed from one language to another Operating Manual Also available Kendall Kangaroo Joey Enteral Feeding Pump Accessories Code 383493 Kendall Kangaroo Joey Spike Set With Flush Bag Code 764669 Kendall Kangaroo Joey Safety Screw Spike Feeding Set Code 765555 Kendall Kangaroo Joey Proximal Spike Set Code 764655 Kendall Kangaroo Joey Pump Set Code 762055 More Information LockOut Feature Use the 232 2nd button down for 4 drips and then back to the 2nd button down for 2 drips to lock the settings on the pump. This feature locks the settings from being purposely or accidentally changed and can be unlocked by following the same steps. DEHPFree Pump Sets 100% DEHP Free and 100% phthalate free. This

ensures that your customers always use the safest and most environmentally friendly pump sets. AntiFree Flow Pump Sets All Kangaroo Joey enteral feeding pump Sets have an AFF Anti Free Flow device, this ensures the safest product for patients. It delivers very little nutrition while keeping the feeding tube patent. This feature allows the patient to receive a medication and then not have to remember to turn the pump on later. Pump Set Based Program Pump set based programming allows the Kangaroo Joey enteral feeding pump to be used in any setting. MISTIC Magnetic Intelligent Set Type Identification Connector identified the pumpset type and then asks questions only about that set. If a customer upgrades to a flushing platform they only have to change their pumpset without the hassle or cost of upgrading or adding equipment. Attitude Independent Cloudy drip chambers, crowded I.V.

https://newhotelcolombia.com/images/98-honda-accord-online-manual.pdf



, poles, wheel chairs, vertical backpacks do not impede the flow of formula with the Kangaroo Joey enteral feeding pump. It can truly be used anywhere on anyone. Attitude independence also makes Kangaroo Joey enteral feeding pump the ONLY ambulatory flush pump available. Thank you for using www.healthproductsforyou.com Close How long does a full charge last when not plugged in. Well try to get back to you shortly regarding this. If so what does it cover and how long does the coverage exist for. Are these pumps new or reconditioned. Please refer page no. 38 of below link for detailed warranty information. For any technical assistance please call manufacturers helpline numbers. You must have JavaScript enabled in your browser to utilize the functionality of this website. The smart feeding pump identifies the pump sets attached to it and guides users through the programming process specific to that set. The pump is lightweight and portable and its smooth functioning is not affected by any external factors. Hence, it is ideal to be used in hospitals, at home, or even while moving in a car or an ambulance. The pump uses a Magnetic Intelligent Set Type Identification Connector that is easily able to identify the type of pump set that is attached to it. After identification, the device displays programming instructions specific to the pump set attached. With a 72 hour memory bank, the Kangaroo Joey Enteral Feeding Device can store your custom feeding programs indefinitely for future use and reference. The lockout feature allows you to lock your program settings to prevent purposeful or accidental tampering in dosage. The most sought after feature of the pump is that it can be programmed for continuous or intermittent feeding. When set to intermittent feeding, the pump periodically delivers nutrition or medication to the patient as programmed. For added convenience, the program settings of the Covidien Joey Pump are available

in 15 different languages.

The overmold also sound proofs the pump and keeps the noise produced by it to an absolute minimum. The pump is also completely waterproof that makes it easy to clean between uses. This makes the Kangaroo Joey perfect when professional medical supplies are needed in the home.

https://www.icodar.com/wp-content/plugins/formcraft/file-upload/server/content/files/162869716d71 1d---Ca-teleview-manual.pdf

https://events.citeve.pt/chat-conversation/boss-me-30-owners-manual-download